





ABOUT THE DEVELOPMENT

Compass House is an exciting development of luxurious 1 and 2 bedroom apartments located in the heart of Camberley close to the pedestrianised town centre. Each apartment has been designed to a high specification with carefully considered living spaces incorporating an array of mod cons. The contemporary style kitchens offer integrated Bosch appliances and quartz worktops with glass splashbacks. Many of the apartments boast wonderful views to the North over the delightful Surrey countryside. Whilst being centrally located, the development also offers parking options within the private gated car park to the rear of the site in addition to secure bicycle storage.



Computer generated images are intended for illustrative purposes and should be treated as general guidance only.


DISCOVER CAMBERLEY

Camberley is a vibrant town with lots to offer locally, in and around the surrounding areas. The town centre offers a great range of independent and high street stores mixed with a wide choice of cafes and restaurants offering a fantastic selection of options for eating out. The Atrium shopping centre, multiplex cinema, theatre and choice of local pubs and bars offers a variety of daytime and evening entertainment choices.

Surrounding attractions include the chance to experience the thrill of racing at Royal Ascot, enjoy the great outdoors at Swinley Forest and Lightwater Country Park or relax in luxury at Pennyhill Park and Spa. For more active pursuits you will find a go karting track at Farnborough, with Camberley Heath Golf Club and the Arena Leisure Centre situated nearby.















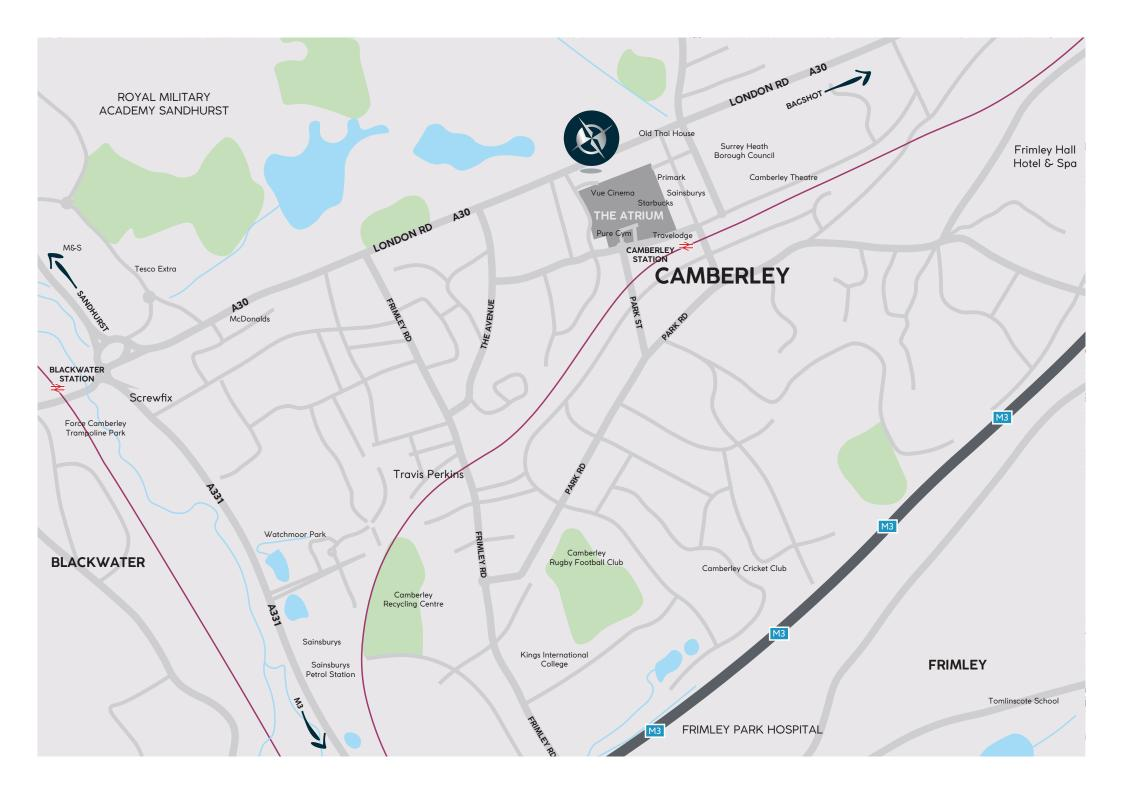












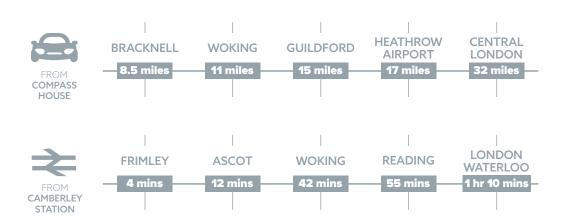


ALL THE RIGHT CONNECTIONS



Compass House 207 – 215 London Road, Camberley, Surrey GU15 3EY

Camberley has fantastic road and rail connections to London and is close to London Heathrow. Compass House is a mere 8 minute walk to the mainline train station and with easy local access to the A30 and M3 it makes an ideal location for commuting.



Train travel times are calculated from Camberley station using National Rail Enquiries.

GROUND FLOOR

APARTMENT 1

ONE BEDROOM (45.7 SQ.M)

APARTMENT 6

ONE BEDROOM (39.6 SQ.M)

APARTMENT 2

ONE BEDROOM (47.4 SQ.M)

APARTMENT 7

TWO BEDROOM (60.2 SQ.M)

APARTMENT 3

ONE BEDROOM (55.1 SQ.M)

APARTMENT 8

ONE BEDROOM (47.8 SQ.M)

APARTMENT 4

ONE BEDROOM (46.9 SQ.M)

APARTMENT 9

ONE BEDROOM (46 SQ.M)

APARTMENT 5

TWO BEDROOM (48.4 SQ.M)



FIRST FLOOR

APARTMENT 10

ONE BEDROOM (32.2 SQ.M)

APARTMENT 16

ONE BEDROOM

(49.3 SQ.M)

APARTMENT 11

ONE BEDROOM (35 SO.M)

APARTMENT 17

ONE BEDROOM

(54 SQ.M)

APARTMENT 12

ONE BEDROOM (40.9 SQ.M)

APARTMENT 18

ONE BEDROOM (43.6 SQ.M)

APARTMENT 13

ONE BEDROOM (36.5 SQ.M)

APARTMENT 19

TWO BEDROOM (57.1 SQ.M)

APARTMENT 14

ONE BEDROOM (44.1 SQ.M)

APARTMENT 20

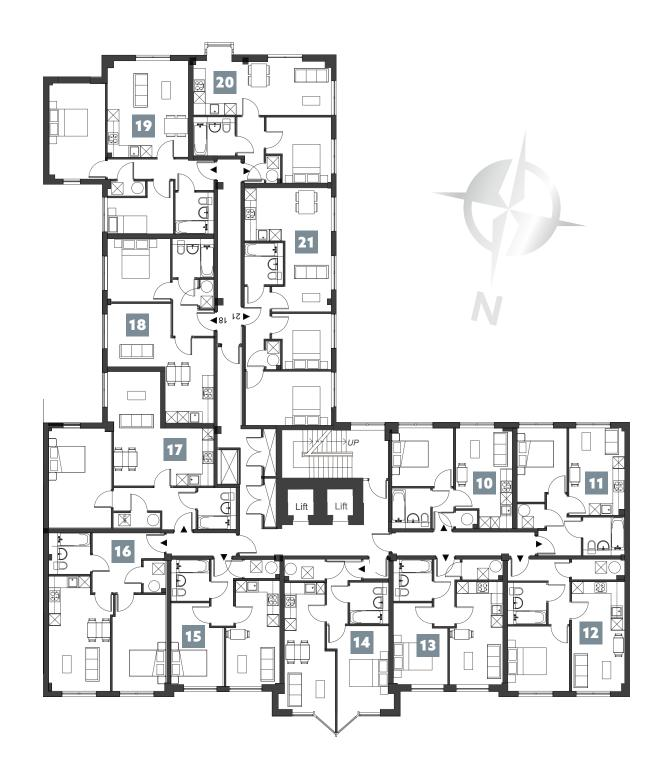
ONE BEDROOM (41.9 SQ.M)

APARTMENT 15

ONE BEDROOM (36.7 SQ.M)

APARTMENT 21

TWO BEDROOM (54.8 SQ.M)



SECOND FLOOR

APARTMENT 22

ONE BEDROOM (32.1 SQ.M)

APARTMENT 28

ONE BEDROOM (49.3 SQ.M)

APARTMENT 23

ONE BEDROOM (35.1 SO.M)

APARTMENT 29

ONE BEDROOM (54.0 SQ.M)

APARTMENT 24

ONE BEDROOM (40.9 SQ.M)

APARTMENT 30

ONE BEDROOM (43.2 SQ.M)

APARTMENT 25

ONE BEDROOM (36.5 SQ.M)

APARTMENT 31

TYWO BEDROOM

(57.1 SQ.M)

APARTMENT 26

ONE BEDROOM (42.4 SQ.M)

APARTMENT 32

ONE BEDROOM (44.8 SQ.M)

APARTMENT 27

ONE BEDROOM (36.7 SQ.M)

APARTMENT 33

TWO BEDROOM (54.2 SQ.M)



THIRD FLOOR

APARTMENT 34

TWO BEDROOM (72.2 SQ.M)

APARTMENT 39

ONE BEDROOM (42.2 SQ.M)

APARTMENT 35

TWO BEDROOM (76.2 SQ.M)

APARTMENT 40

ONE BEDROOM (53.2 SQ.M)

APARTMENT 36

TWO BEDROOM (63.7 SQ.M)

APARTMENT 41

ONE BEDROOM (50.6 SQ.M)

APARTMENT 37

TWO BEDROOM (66.0 SQ.M)

APARTMENT 42

ONE BEDROOM (51.1 SQ.M)

APARTMENT 38

ONE BEDROOM (58.2 SQ.M)



FOURTH FLOOR

APARTMENT 43

ONE BEDROOM (54.6 SQ.M)

APARTMENT 47

ONE BEDROOM (59.6 SQ.M)

APARTMENT 44

ONE BEDROOM (56.4 SO.M)

APARTMENT 48

ONE BEDROOM (55.9 SO.M)

APARTMENT 45

TWO BEDROOM (69.6 SQ.M)

APARTMENT 49

TWO BEDROOM (73.3 SQ.M)

APARTMENT 46

TWO BEDROOM (64.6 SQ.M)

APARTMENT 50

ONE BEDROOM (48.1 SQ.M)





A STUNNING SPECIFICATION

BATHROOMS

- Wall mounted Grohe concealed cistern
 WC with soft close seat
- Wall hung gloss white vanity unit with chrome mixer tap
- Walk-in shower tray in shower rooms with slider door
- Shower bath in bathrooms with Scudo square tempered glass screen
- Thermostatically controlled chrome shower
- Statuario Mercury white marble effect wall tiles
- Clever Iceberg Bath / Feature wall tiles
- Chrome thermostatic electric towel rail
- LED illuminated demister mirror with shaver socket

KITCHEN AND UTILITY

- Contemporary taupe finish handleless units
- White shimmer premium quartz worktops with glass splash-back
- Chrome sink and single lever mixer swan neck taps
- Integrated fridge/freezer
- Bosch integrated dishwasher, SS oven, black ceramic hob and integrated silver extractor
- Integrated washer/dryer in kitchen or utility room

FLOORING

- Light grey wood effect flooring to kitchen, lounge, hall and utility room
- Statuario Mercury white marble effect to bathroom
- Grey moquette carpet to bedrooms













DECORATION AND FINISH

- Internal walls and ceilings in very light grey vinyl matt
- Architraves 60mm square white satinwood
- Skirtings 100mm square white satinwood
- Bespoke white multi-panel internal doors with brushed stainless steel ironmongery
- Grey secure by design entrance door with detail and multi-point locking mechanism

HEATING, ELECTRICAL AND LIGHTING

- Electric Underfloor heating in bathrooms
- Slimline radiators in lounge, kitchen and bedroom
- LED ceiling spots throughout
- LED strip lights under kitchen wall units
- Brushed steel light switches throughout
- USB sockets fitted in lounge, kitchen and bedroom

SAFETY AND SECURITY

- Fully gated apartment complex
- Colour touchscreen video door entry system
- Smoke detectors throughout
- Lighting sensors in communal areas

GENERAL FEATURES

- Feature pendant lighting in lobby entrance
- TV / telephone points in living area and bedroom (choice of BT or Virgin Media)
- 10 year NHBC building warranty
- 125 year lease
- Car Parking options available
- Secure cycle parking

NEED SOME HELP TO GET ON THE HOUSING LADDER?

With Help to Buy, you can buy a new Aviv Group home with just a 5% deposit.



The Government lends you up to 20% of the cost of your newly built home, so you'll only need a 5% cash deposit and a 75% mortgage to make up the rest. The Help to Buy: Equity Loan is interest-free for 5 years and can be repaid at any time or on the sale of the home.

For more information, please visit:

www.helptobuy.gov.uk





securing your new home is easier than you think...



When the home in this illustrative example is subsequently sold, you'd receive 80% of the price and the remaining 20% would be used to pay back the government loan. You'd need to pay off your mortgage with your share of the money.

^{*} Terms apply, subject to eligibility. ** The mortgage contract will be secured by a mortgage on the property. Your home may be repossessed if you do not keep up repayments on your mortgage. You may have to pay an early repayment charge to your existing lender if you remortgage.

WHY CHOOSE AN AVIV GROUP HOME?


The Aviv Group are committed to delivering high quality, modern and contemporary homes in desirable locations throughout London and the South East.

Our new homes are designed to enhance existing locales, harnessing modern and traditional concepts to create homes that complement their surroundings.











66 Park Street Camberley Surrey GU15 3PT

+44 (0)1276 581850 sales@seymours-camberley.co.uk

seymours-estates.co.uk





Please note: It is not possible in a brochure of this kind to do more than convey a general impression of the range, quality and variety of the properties on offer. The artists impressions, photographs, floor plans, configurations and layout are included for guidance only. The developer and agent therefore give notice to prospective purchasers that none of the material issued or depictions of any kind made on behalf of the developer and agent can be relied upon as an accurate description in relation to any particular or proposed house or development.